



The Hashemite Kingdom of Jordan

PRESS/June. 2017 Date: 22.Aug.2017

Industrial Production Quantities decrease by 4.4% during June

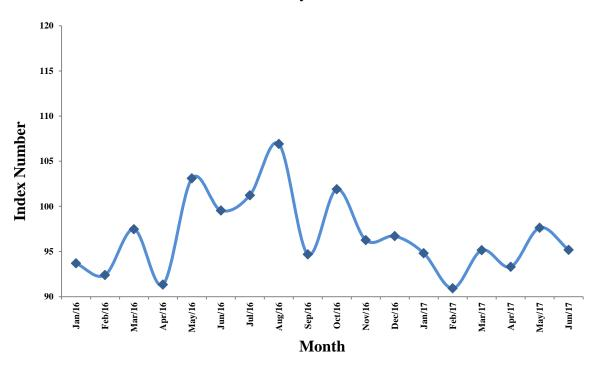
2017 compared with the same period of 2016

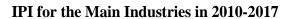
The monthly report issued by the Department of Statistics indicates a decrease in the General Industrial Index Number of the Industrial Production Quantities by 4.4% during June 2017 as compared with the same period of 2016. This decrease resulted from a retreat in the quantities of the Manufacturing Industries by 6.7% with a relative importance of 86.0% and quantities of electricity production by 3.3% with a relative importance of 5.8%, whereas , there was an increase in the quantities of quarrying production by 22.0% with a relative importance of 8.2%.

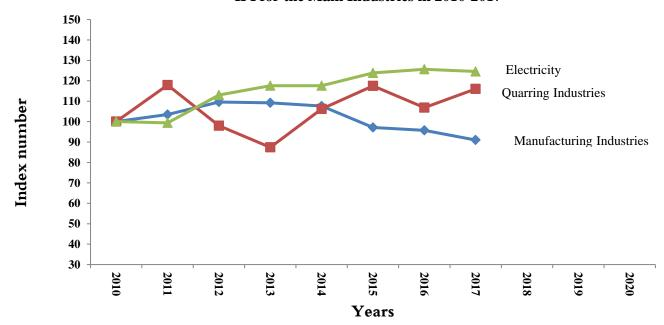
The report indicates also a decrease in the industrial index number of the industrial production for June 2017 by 2.5% as compared with the previous month (May). This decrease was a result of a drop in the production quantities of the manufacturing Industries by 3.6% with a relative importance of 86.0% and also the increase in the production quantities of the quarrying industries by 6.8% with a relative importance of 8.2% and electricity production by 0.7% with a relative importance of 5.8%.

The data shows a decrease in the industrial index number of industrial production by 1.8% for the first half of 2017 as compared with the same period of 2016. This retreat was a result of a decrease in the production quantities of the manufacturing Industries by 4.7% with a relative importance of 86.0%. Meanwhile, there was an increase in the quantities of the quarrying production by 26.4% with a relative importance of 8.2% and the production quantities of electricity by 2.6% with a relative importance of 5.8%.

The IPI Index Number by month for 2016 & 2017







The average monthly and accumulative change of Industrial Production Quantities during 2016 and 2017

Month Year	Jan	Feb	Mar	Apr.	May	Jun	Jul	Aug	Sep	Oct	Nov	Dec
2016 Monthly	-3.3	-1.4	5.5	-6.3	12.9	-3.5	1.7	5.6	-11.4	7.6	-5.5	0.4
2017 Monthly	-2.0	-4.1	4.6	-1.9	4.6	-2.5						
2017 Accumulative	1.2	-0. 2	-1.0	-0. 2	-1.3	-1.8						

Source: DoS